NIO-4SDSO

4" Iolite Square Adjustable Reflector with Square Aperture

Source: 14W to 24W LED 800lm to 2000lm

Type Project Catalog No. Notes

PRODUCT DESCRIPTION

4" lolite LED downlights require a dedicated lolite new construction or remodel housing. Die-cast adjustable reflectors optimize visual cut-off and adjustable to aim the light source in desired direction.

FEATURES

- · 800lm, 1000lm, 1500lm or 2000lm LED packages
- · 2700K, 3000K, 3500K, 4000K, 5000K @ 90+ CRI
- · Comfort Dim (warm dimming) also available
- · Flood optic, narrow flood and spot optics (included)
- · 5-Year limited warranty

SPECIFICATION

Construction: Trims are constructed of heat dissipating, die-cast aluminum. The aluminum die-cast LED heat sink is threaded to fit the trim and transfer heat.

Mounting: Luminaire includes friction blades to mount securely to housing.

OPTICS

800-1000im: Three field changeable optics (spot, narrow flood and flood) are included with each LED module. Premium 10° TIR narrow spot optic assembly also available (<u>Click Here</u> for more information). Optional frosted and TIR optics are also available. **1500-2000im:** Three field changeable TIR optics (spot, narrow flood and flood) are included with each LED module.

ELECTRICAL

Lumens / Wattage: 800lm / 14W, 1000lm / 14W, 1500lm / 20W, 2000lm / 24W

Color Temperature: 2700K, 3000K, 3500K, 4000K, 5000K

Color Rendering Index: 90+CRI

Operating Temperature: Specified by housing

Lifetime: 50,000 hours @ L70

Comfort Dim: Comfort Dim color tunes the temperature from a bright 3100K (800lm) or 3000K (HL), to a romantic and

comfortable 2000K on a gradual, even curve. Available in 800lm or HL (1500lm-2500lm).

Dimming: Specified by housing

COMPATIBLE HOUSINGS

Luminaires are compatible with respective lolite housings manufactured by Nora Lighting.

CATALOG NO. DESCRIPTION LUMENS / WATTAGE

CATALUG NU.	DESCRIPTION	LUMENS / WATTA
NHIOICD-48	ICAT New Construction	800-1000lm / 14W
NHIOICDCP-48	Chicago Plenum	800-1000lm / 14W
NHRIOIC-48	ICAT Remodel	800-1000lm / 14W
NHIOICD-415	ICAT New Construction	1500lm / 20W
NHIOICDCP-415	Chicago Plenum	1500lm / 20W
NHIOICD-420	ICAT New Construction	2000lm / 24W
NHIOICDCP-420	Chicago Plenum	2000lm / 24W

Accessories: Reflectors will accommodate (1) hex louver and (1) translucent deco collar or opaque snoot, no accessory holder is required, see accessories page. Flush mount mud ring is available to give the appearance of a trimless reflector, compatible with new construction housing only.

LABELS AND LISTINGS

- cULus Listed for Damp Locations
- 5-Year Limited Warranty
- RoHS Compliant
- · Certified to the high efficacy requirements of California Title 24 JA8-2022





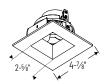








PRODUCT IMAGES & DIMENSIONS



NIO-4SDSO

Square Adjustable Reflector with Square Aperture Adjustability:

New Construction: 38° / Remodel: 20°





BW

BB Black Reflector Black Flange







Bronze Reflector Bronze Flange

CHMPWChampagne Haze Reflector
Matte Powder White Flange



HW Haze Reflector White Flange



HZMPWHaze Reflector
Matte Powder White Flange





MPW Matte Powder White Reflector Matte Powder White Flange

Compatible Housings

WW White Reflector White Flange

4" Iolite Square Adjustable Reflector with Square Aperture - Dedicated Housing Required

Color Temperature	Finish	Lumens / Wattage	·	Housing Type
NIO-4SDSQ50X = 5000K* NIO-4SDSQCDX = Comfort Dim [†]	BB = Black / Black BW = Black / White BZ = Bronze / Bronze	(blank) = 800lm / 14W	-	NHIOICD-48 = ICAT New Construction / 800-1000lm / 14W NHIOICDCP-48 = Chicago Plenum / 800-1000lm / 14W NHRIOIC-48 = ICAT Remodel / 800-1000lm / 14W NHIOICD-415 = ICAT New Construction / 1500lm / 20W NHIOICDCP-415 = Chicago Plenum / 1500lm / 20W NHIOICDCP-420 = ICAT New Construction / 2000lm / 24W NHIOICDCP-420 = Chicago Plenum / 2000lm / 24W
NIO-4SDS027X = 2700K NIO-4SDS030X = 3000K NIO-4SDS035X = 3500K NIO-4SDS040X = 4000K NIO-4SDS050X = 5000K NIO-4SDS0CDX = Comfort Dim [†]	CHMPW = Champagne / Matte Powder White HN = Haze / Natural Metal HW = Haze / White HZMPW = Haze / Matte Powder White MPW = Matte Powder White WW = White / White	/10 = 1000lm / 14W /HL = 1500-2000lm (varies by housing)		
* 5000K LED modules in 800lm are while	supplies last id 1" Jolite uses a different dimming curve than 2" & 4" J	nlite		

Example: NIO-4SDSQ50XWW = 4" lolite Square Adjustable Reflector with Square Aperture, 5000K, White finish, 800lm



4" lolite Accessories

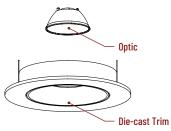
4" Iolite Square Adjustable Reflector with Square Aperture

Type **Project** Catalog No. **Notes**

FIELD CHANGEABLE OPTICS

lolite luminaires include spot, narrow flood and flood optics. Optics can be changed in the field by removing LED module from die-cast trim. Optional frosted and TIR optics are also available. Note: Frosted and Premium TIR optics are not compatible with /HL LED modules.









Frosted Optic

NIO-REFL38FR 60° Optic NIO-REFL60FR 73° Optic

Not compatible with /HL LED module.



Premium TIR Optics

NIO-REFLTIR15 22° Optic NIO-REFLTIR25 26° Optic

Not compatible with /HL, Comfort Dim (CDX) LED modules or Hex Cell Louver.

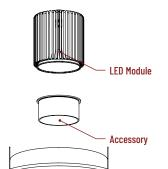


10° TIR Optic Assembly

Specialized narrow spot LED module assembly is also available. Requires LE4 housing, Click Here for more information.

ACCESSORIES

lolite accessories can be added at any point in the design process. Accessories easily install between LED module and die-cast trim. Luminaire will accommodate (1) hex louver and (1) collar accessory, no accessory holder required.



Die-cast Trim





Translucent Decorative Collar

NIO-AS14(color) 5/8" length NIO-AS19(color) 3/4" length NIO-AS26(color) 1" length <u>Color</u>:

AM (amber), BLU (blue), FR (frosted), R (red)

Translucent collars color the aperture with the specified color while producing white general light. Collars are available in different lengths. Use to add interest, create a theme, match a theme or define a space.



Opaque Collar Snoot

NIO-AS14(color) 5/8" length NIO-AS19(color) 3/4" length NIO-AS26(color) 1" length MPW (matte powder white), WH (white)

Opaque snoot greatly reduces aperture

brightness while preserving light output.



Hex Cell Louver

NIO-HC Black

Hex cell louver subtly reduces aperture brightness by reducing light output by about 20%.

Hex cell louver is not compatible with TIR optics.

FLUSH MOUNT

4" lolite trims can be installed flush with the drywall for a flush mount appearance. A flush mount mud ring is installed after the drywall and a professional drywall finisher floats the ceiling to blend in the mud ring.



Flush Mount Mud Ring

NIO-FMMR-4S Square Mud Ring

Mounts trim flush to ceiling with flange visible. Mud ring attaches to drywall. Only for use with NHIOICD-48 or NHIOICDCP-48 new construction housings and NIO-4S trims.

Dimensions: 7-1/8" diameter 1/2" thick