

SL-20W-MCT-BZ-D

LED DIMMABLE SECURITY LIGHTS

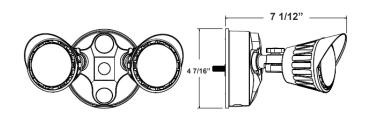


**Customer Name:** Project Name: Note: Type:





LED Security Light with double head, Suitable for Outdoor applications, Ideal for Ideal for doorway, pathway and alleys and Great for use with optional motion sensors or photocell.



7 1/12"(W) x 4 7/16"(H)

## eatures

- Multi-CCT: Selectable Switch is on the bottom of the base
- 2-Head Flood

- 7-Year Warranty
- Multi-CCT: Selectable Switch is on the bottom of the base

## **Technical Specifications**

#### **Electrical:**

Voltage: 120V AC, 50/60Hz

Wattage: 20W Power Factor: >0.9 Efficacy: 95 LM/W

#### Mechanical:

- Die-cast Aluminum, Powder Coated
- Strict Waterproof Treatment Technology, in line with International Waterproof and Dust proof Standards
- Contains no mercury
- 2-Head Flood
- Operating Temperature: -40°F~104°F
- Suitable for Wet Location
- 7-Year Warranty

## Lighting:

- Multi-CCT: Selectable Switch is on the bottom of the
- Dimming: TRIAC Dimming (Using Standard TRIAC LED Dimmers)
- Color temperature: 3000K/ 4000K/ 5000K
- Total Lumens: 1900LM
- Color Rendering index: >80
- Beam Angle: 100° Lifespan: 70000 Hrs.

## **Applications:**

- Ideal for Ideal for doorway, pathway and alleys
- Great for use with optional motion sensors or photocell

#### Other Model:

• 30W | 2800LM | SL-30W-MCT-BZ-D





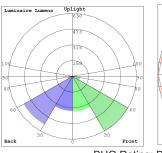


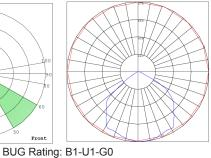


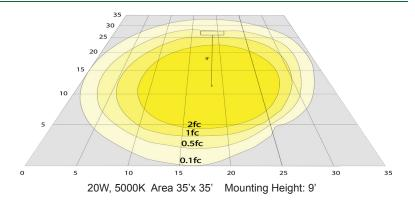




#### Photometrics: SL-20W-MCT-BZ-D







**Other Views:** 







Side View Front View Back View

## Performance Table: SL-20W-MCT-BZ-D

MODEL NO.	Wattage	Voltage	Lumens	Color Temp.	BUG Rating	LPW
SL-20W-MCT-BZ-D	20W	120-277V	1900LM	3000K 4000K 5000K	B1-U1-G0	95

# Sample Ordering

Model	Min. Watt		t C	olor Tem	Housing		Dimming	
SL	_	20W	_	MCT	_	BZ	_	D

#### **Accessories:**

Blank = No Option

SL-PC = 120VAC, UL-RECOG MINIATURE PHOTOCELL "FOR SL SERIES ONLY" 100W Max Load SL-PIR-BZ = 180° 350W Max Load, MOTION SENSOR (WHITE OR BRONZE) WITH LONG ARM CAN BE **USED WITH ALL OUTDOOR FIXTURES** 

SL-HPIR-BZ = 240° 350W Max Load, MOTION SENSOR (WHITE OR BRONZE) CAN BE USED WITH ALL OUTDOOR FIXTURES

#### Accessories:



## **Example:**

1. SL-20W-MCT-BZ-D

(For SL 20W 5000K MCT fixture 120V-277V)

2. SL-20W-MCT-BZ-D SL-PC

(For SL 20W 5000K MCT fixture 120V-277V) (120VAC, UL-RECOG MINIATURE PHOTOCELL "FOR SL SERIES ONLY" 100W Max Load)



